

UPS 400 | Industrial Range Powered by / SCANIA



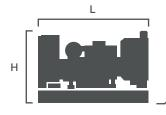


General Performance Data

Facino	Brand	SCANIA		
Engine	Model	DC13 072A 02-11		
Control module		Deep Sea 4520		
Starting voltage	V	24		
Frequency	Hz	50		
Number of phases		3		

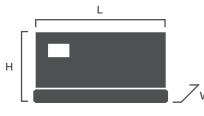
		Prime	Standby
Power kVA		365	400
Power kW		292	320
Rated speed	r.p.m	15	00
Standard voltage	V	220	127
Available voltages	V	400	231
Power factor	Cos Phi	0	,8

Open



Dimension		
Length (L)	mm	3693
Height (H)	mm	1970
Width (W)	mm	1180
Weight	Kg	3044
Fuel Tank	L	400

Silent



	Dimension		
	Length (L)	mm	4640
	Height (H)	mm	2285
	Width (W)	mm	1180
,	Weight	Kg	3650
•	Fuel Tank	L	400

Fuel Consumption

Rated Output	g/KW.h	L/h
100% Standby	0000	77.5
100% Prime	0000	70.59
75% Prime	0000	65.8
50% Prime	0000	ND
25% Prime	0000	ND

Standards Followed

ISO9001	ISO14001	
ISO8528	ISO12100	
ISO13849	EN12601	
GB12786	GB/T2820	
IEC60034	IEC60204	
CE	RETIE	





UPS 400 | Industrial Range Powered by SCANIA

General Engine Data

Engine brand	SCANIA
Engine ref.	DC13 072A 02-11
Engine type	4-stroke diesel
Governor type	Electronic
Injection	Direct
Aspiration	Turbo Aftercooler
Number of cylinders and arrangemen	it 6-L
Bore and stroke mm	130x 160

Displacement	L	12.7
Cooling system		Water
Lube oil consumption with full load		0.5%-1%of fuel
Compression ratio		16:3:1
Engine oil capacity	L	36
Total coolant capacity	' L	50
Air filter	Type	Dry

Diesel engine

Dry air filter Radiator with pusher fan

4-stroke cycle Water-cooled

Electronic governor

12V electrical system

Hot parts protection

Water separator filter


Moving parts protection

Optionals

Water jacked heater Radiator water level sensor

Oil heater

Heavy duty air filter



Alternator Specifications

Number of phase	3
Power factor	0.8
Poles	4
Winding Connections (standard)	Star-Serie
Insulation	H class
Enclosure (according IEC-34-5)	IP23

Excitation system	Auxiliary coil, brushless
Voltage regulator	Electronic
No. of bearings	Single bearing
Coupling system	Flexible disc
Coating type	Standard (Vacuum impregnation)

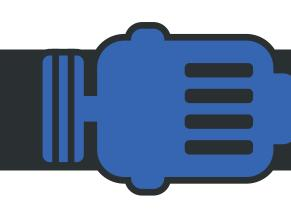
Optionals

Self-excited and self-regulated

IP23 protection

H class insulation

Alternator pre-heater Winding temp. measuring instrument PMG / AREP / MAUX







UPS 400 | Industrial Range Powered by SCANIA

Application Data

Fuel system		Open	Silent
Fuel oil specifications		D	iesel
Standard fuel tank capacity	L	400	400

Exhaust system			
Maximum exhaust temperature	°C	600	
Exhaust gas flow	L/s	332	
Maximum allowed back pressure	kPa	10	

Air system		
Intake air flow	L/s	310
Cooling air flow	m³/s	6442

Starting system		
Starting power	kW	06
Recommended battery	Ah	150
Number of batteries		2
Auxiliary voltage	Vdc	12

Genset version

Steel chasis High mechanical strength

Emergency stop button Epoxy polyester powder coating

Anti-vibration shock absorbers Fuel tank drain plug

Chassis with integrated fuel tank Steel residential silencer - 20dbA attenuation

Fuel level gauge Battery charger

Optionals

Trailer type



Water-cooled









Standard reference conditions

Ambient conditions of reference according to ISO 8528-1:2018 normative: 1000 mbar, 25°C, 30% relative humidity.

Weights and dimensions based on standard products. Illustrations may include optional equipment. Technical data described in this catalogue correspond to the available information at the moment of printing.





UPS 400 | Industrial Range Powered by SCANIA

Control Panel Data

Features of the control panel	Basic Model (Standard)	Advanced Model (Optional)
Voltage between phases	0	0
Voltage between neutral and phase	0	0
Current intensities	0	o
Frequency	o	0
Apparent power (kVA)	0	0
Active power (kW)	0	0
Reactive power (kVAr)	o	0
Power factor	0	0
Voltage between phases	0	o
Emergency stop	0	0
Binary inputs	6/6	7/7
Analog inputs	3	3
2x10A Current outputs	0	-
I/O Configuration	o/o	0/0
D+ Function	0	0
Speed sensor	0	0
Amf/Mrs	o/o	0/0
GCB/MCB	o/o	0/0
3ph voltage measurement Gen./Mains	o/o	0
3ph current measurement	0	0
kW/kWh/kVA	0	o
Engine reading	0	0
Engine protection	0	0
Alternator protection	o	0
Earth current protection	0	0
History file	150	350
RTC/Battery	o/-	o/o
PLC	<u>-</u>	-
4G	х	-
Airgate	-	x
ECU CAN	0	0
MODBUS	х	х
MODBUS IP	x	x
SNMP	-	x
SNMP TRAPS	-	-
RS232	х	х
RS485	x	х
GSM/GPRS modem	x	х
Remote screen	x	х
Software for PC	х	х
	Standard: o	Optional: x Not Available: -

